Scrapbooking BINGO

myfreebingocards.com

Safety First!

Before you print all your bingo cards, please print a test page to check they come out the right size and color. Your bingo cards start on Page 3 of this PDF.

If your bingo cards have words then please check the spelling carefully.

If you need to make any changes go to mfbc.us/e/u52j8r9

Play

Once you've checked they are printing correctly, print off your bingo cards and start playing! On the next page you will find the "Bingo Caller's Card" - this is used to call the bingo and keep track of which words have been called. Your bingo cards start on Page 3.

Virtual Bingo

Please do not try to split this PDF into individual bingo cards to send out to players. We have tools on our site to send out links to individual bingo cards. For help go to <u>myfreebingocards.com/virtual-bingo</u>.

Help

If you're having trouble printing your bingo cards or using the bingo card generator then please go to <u>https://myfreebingocards.com/faq</u> where you will find solutions to most common problems.

Share

Pin these bingo cards on Pinterest, share on Facebook, or post this link: mfbc.us/s/u52j8r9

Edit and Create

To add more words or make changes to this set of bingo cards go to mfbc.us/e/u52j8r9

Go to myfreebingocards.com/bingo-card-generator to create a new set of bingo cards.

Legal

The terms of use for these printable bingo cards can be found at <u>myfreebingocards.com/terms</u>.

Have Fun!

If you have any feedback or suggestions, drop us an email on hello@myfreebingocards.com.

Bingo Caller's Card

Use your Bingo Caller's Card to call the bingo and keep track of which words you have already called.

Print two copies of the caller's card. Cut one copy up, fold the squares in half, and put them in a hat. To call the bingo, pull a square out of the hat, unfold it and read it out.

When you have called a word/number, tick it off on the second copy of the caller's card. You can use the second copy of the caller's card to check if a player has a winning card during a game.

| Use 5 pics on 1 page. | Use a tool you haven't used before. | Mat all pics on 1 page with different colors. | Complete 10 page layouts. | Use 1 tilted and 1 straight photo on a page. | Hand doodle a title on 1 page. | Complete an album. |
|---|---|--|---|---|--|--|
| Use a torn paper strip as a border. | Ask your advisor about Peek-A-Boo pockets. | Use 3 different colors of paper on a page. | Create a layout with just 1 photo. | Ask your advisor about Shimmer Cardstock. | FREE SPACE | Complete 5 page layouts. |
| Hug yous super awesome advisor! | Complete 20 page layouts. | Create a border using the OWL Build-A Punch. | Use 3 photos on 1 page. | Create journaling on 2 pages. | Crop all photos on one 2-page spread. | Ask your advisor about Fast 2 Fab Albums. |
| Combine patterned & plain paper on 1 layout. | Use an embellishment on a 2-page spread. | Use at least 2 tools to create a page. | Complete more than 30 page layouts. (Go You!). | | | |

Bingo Card ID 002

| 2 | | | kin | 8 |
|---|--|---|---|--|
| | | NG | U | |
| Use 3 different colors of paper on a page. | Ask your advisor about Shimmer Cardstock. | Crop all photos on one 2-page spread. | Complete 20 page layouts. | Hug yous super awesome advisor! |
| Create a layout with just 1 photo. | Mat all pics on 1 page with different colors. | Use 3 photos on 1 page. | Hand doodle a title on 1 page. | Complete 10 page layouts. |
| Use 5 pics on 1 page. | Complete 5 page layouts. | Use a torn paper strip as a border. | Ask your advisor about Peek-A-Boo pockets. | Use an embellishment on a 2-page spread. |
| Complete more than 30 page layouts. (Go You!). | Ask your advisor about Fast 2 Fab Albums. | Create journaling on 2 pages. | Use at least 2 tools to create a page. | Create a border using the OWL Build-A Punch. |
| Complete an album. | Combine patterned & plain paper on 1 layout. | Use 1 tilted and 1 straight photo on a page. | FREE SPACE | Use a tool you haven't used before. |

| 2 | crap BI | NG |) KIN 0 | 8 |
|---|--|--|--|---|
| <u> </u> | | | | ** |
| Use 3 photos on 1 page. | FREE SPACE | Mat all pics on 1 page with different colors. | Use 3 different colors of paper on a page. | Complete more than 30 page layouts. (Go You!). |
| Create a layout with just 1 photo. | Complete 5 page layouts. | Use 1 tilted and 1 straight photo on a page. | Use 5 pics on 1 page. | Complete 20 page layouts. |
| Use an embellishment on a 2-page spread. | Create a border using the OWL Build-A Punch. | Combine patterned & plain paper on 1 layout. | Ask your advisor about Peek-A-Boo pockets. | Create journaling on 2 pages. |
| Complete 10 page layouts. | Ask your advisor about Shimmer Cardstock. | Use a torn paper strip as a border. | Ask your advisor about Fast 2 Fab Albums. | Crop all photos on one 2-page spread. |
| Hug yous super awesome advisor! | Complete an album. | Use a tool you haven't used before. | Hand doodle a title on 1 page. | Use at least 2 tools to create a page. |

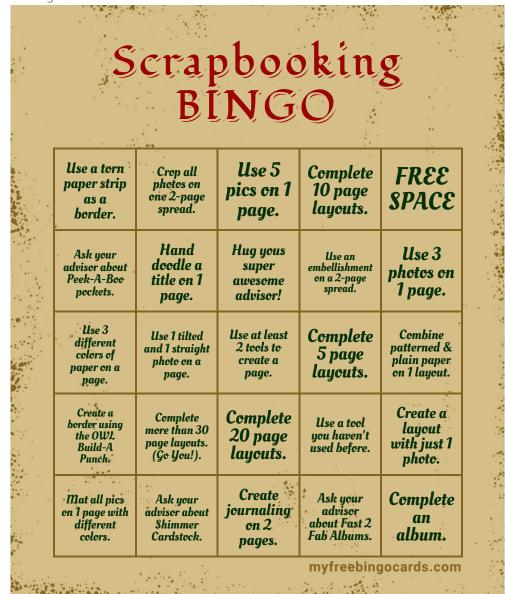
Bingo Card ID 004

きょうち ちょう

11.23

1.

| | crap BI | NG | | Š. |
|---|--|--|--|--|
| Use 1 tilted and 1 straight photo on a page. | Hand doodle a title on 1 page. | Use 3 photos on 1 page. | Create a border using the OWL Build-A Punch. | Create journaling on 2 pages. |
| Use a tool you haven't used before. | Complete 20 page layouts. | Use at least 2 tools to create a page. | Ask your advisor about Shimmer Cardstock. | Use a torn paper strip as a border. |
| Complete 5 page layouts. | FREE SPACE | Use 3 different colors of paper on a page. | Ask your advisor about Peek-A-Boo pockets. | Mat all pics on 1 page with different colors. |
| Complete an album. | Use 5 pics on 1 page. | Ask your advisor about Fast 2 Fab Albums. | Complete more than 30 page layouts. (Go You!). | Use an embellishment on a 2-page spread. |
| Hug yous super awesome advisor! | Crop all photos on one 2-page spread. | Create a layout with just 1 photo. | Complete 10 page layouts. | Combine patterned & plain paper on 1 layout. |



1

Bingo Card ID 006

and the second second

-

| J | crap BI | NG | | 8 |
|---|---|--|--|--|
| Crop all photos on one 2-page spread. | Complete 10 page layouts. | Use a torn paper strip as a border. | Complete 5 page layouts. | Ask your advisor about Fast 2 Fab Albums. |
| Complete more than 30 page layouts. (Go You!). | Use 3 photos on 1 page. | Mat all pics on 1 page with different colors. | Ask your advisor about Peek-A-Boo pockets. | Use a tool you haven't used before. |
| Use at least 2 tools to create a page. | Ask your advisor about Shimmer Cardstock. | Use an embellishment on a 2-page spread. | Create a layout with just 1 photo. | Create journaling on 2 pages. |
| Complete 20 page layouts. | Combine patterned & plain paper on 1 layout. | Hand doodle a title on 1 page. | Create a border using the OWL Build-A Punch. | Use 3 different colors of paper on a page. |
| Complete an album. | Use 5 pics on 1 page. | Use 1 tilted and 1 straight photo on a page. | FREE SPACE | Hug yous super awesome advisor! |

| ੁੁੁ | crap | |) KIN | g |
|--|--|--|---|---|
| | BI | NG | 0 | |
| Crop all photos on one 2-page spread. | Ask your advisor about Shimmer Cardstock. | Use 3 different colors of paper on a page. | Complete 20 page layouts. | Use at least 2 tools to create a page. |
| Combine patterned & plain paper on 1 layout. | Mat all pics on 1 page with different colors. | Complete 5 page layouts. | FREE SPACE | Use 3 photos on 1 page. |
| Hand doodle a title on 1 page. | Ask your advisor about Fast 2 Fab Albums. | Use 1 tilted and 1 straight photo on a page. | Hug yous super awesome advisor! | Create journaling on 2 pages. |
| Complete more than 30 page layouts. (Go You!). | Use 5 pics on 1 page. | Use a torn paper strip as a border. | Use an embellishment on a 2-page spread. | Create a layout with just 1 photo. |
| Create a border using the OWL Build-A Punch. | Use a tool you haven't used before. | Complete 10 page layouts. | Ask your advisor about Peek-A-Boo pockets. | Complete an album. |

Bingo Card ID 008

一次、古根子语、王子属語語(学)、小学校学校、古里语学家

| - | | NG | okin O | 8 |
|--|---|--|---|--|
| Use an embellishment on a 2-page spread. | Combine patterned & plain paper on I layout. | Hug yous super awesome advisor! | Use 5 pics on 1 page. | Use at least 2 tools to create a page. |
| Complete an album. | Use 3 photos on 1 page. | Mat all pics on 1 page with different colors. | Complete 20 page layouts. | Create journaling on 2 pages. |
| Complete 5 page layouts. | Use 1 tilted and 1 straight photo on a page. | Create a layout with just 1 photo. | Ask your advisor about Peek-A-Boo pockets. | Hand doodle a title on 1 page. |
| Crop all photos on one 2-page spread. | FREE SPACE | Create a border using the OWL Build-A Punch. | Ask your advisor about Fast 2 Fab Albums. | Use a torn paper strip as a border. |
| Use 3 different colors of paper on a page. | Complete more than 30 page layouts. (Go You!). | Complete 10 page layouts. | Use a tool you haven't used before. | Ask your advisor about Shimmer Cardstock. |

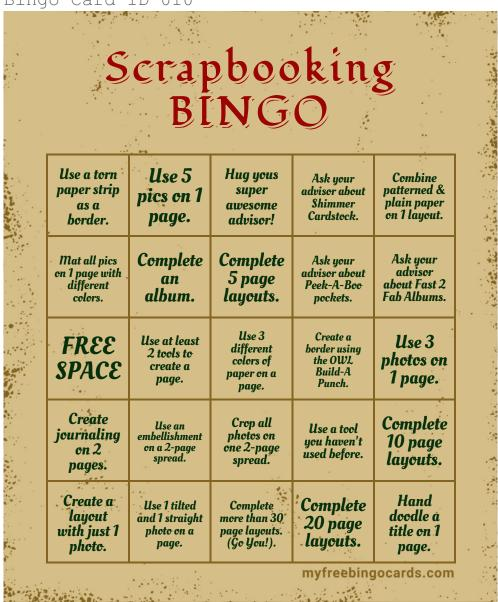
| 2 | crap | 0000 | okin | g. |
|--|--|---|--|--|
| | ₿I | NG | 0 | |
| Use an embellishment on a 2-page spread. | Use 3 different colors of paper on a page. | Complete more than 30 page layouts. (Go You!). | Create a layout with just 1 photo. | Ask your advisor about Fast 2 Fab Albums. |
| Combine patterned & plain paper on 1 layout. | Use a torn paper strip as a border. | Ask your advisor about Peek-A-Boo pockets. | Crop all photos on one 2-page spread. | Complete 10 page layouts. |
| Use 3 photos on 1 page. | Use 1 tilted and 1 straight photo on a page. | Hand doodle a title on 1 page. | Complete 5 page layouts. | Complete 20 page layouts. |
| Use a tool you haven't used before. | Ask your advisor about Shimmer Cardstock. | Use at least 2 tools to create a page. | Create journaling on 2 pages. | Hug yous super awesome advisor! |
| Create a border using the OWL Build-A Punch. | Complete an album. | Mat all pics on I page with different colors. | FREE SPACE | Use 5 pics on 1 page. |

Bingo Card ID 010

1

.....

| | BI | NG | okin O | |
|---|--|--|---|--|
| Complete more than 30 page layouts. (Go You!). | Create a border using the OWL Build-A Punch. | FREE SPACE | Use 5 pics on 1 page. | Ask your advisor about Peek-A-Boo pockets. |
| Crop all photos on one 2-page spread. | Complete 10 page layouts. | Complete 20 page layouts. | Create journaling on 2 pages. | Use 3 different colors of paper on a page. |
| Use 1 tilted and 1 straight photo on a page. | Hand doodle a title on 1 page. | Use an embellishment on a 2-page spread. | Complete 5 page layouts. | Mat all pics on 1 page with different colors. |
| Use a tool you haven't used before. | Complete an album. | Hug yous super awesome advisor! | Combine patterned & plain paper on 1 layout. | Create a layout with just 1 photo. |
| Ask your advisor about Fast 2 Fab Albums. | Use 3 photos on 1 page. | Ask your advisor about Shimmer Cardstock. | Use at least 2 tools to create a page. | Use a torn paper strip as a border. |



Î

Bingo Card ID 012

•

| | crap BI | oboc NG | okin O | 8 | | D 1 1 9 | | crap BI | oboc NG | okin O | 8 |
|--|---|--|---|--|----------------|---------|--|---|--|---|---|
| Ask your advisor about Shimmer Cardstock. | Use a tool you haven't used before. | Use 3 different colors of paper on a page. | Ask your advisor about Peek-A-Boo pockets. | Complete 20 page layouts. | | | Mat all pics on 1 page with different colors. | Complete an album. | Hand doodle a title on 1 page. | Ask your advisor about Shimmer Cardstock. | Complete 5 page layouts. |
| Hand doodle a title on 1 page. | Complete more than 30 page layouts. (Go You!). | Crop all photos on one 2-page spread. | FREE SPACE | Use 3 photos on 1 page. | | | Create a border using the OWL Build-A Punch. | FREE SPACE | Create a layout with just 1 photo. | Use a tool you haven't used before. | Complete 20 page layouts. |
| Complete an album. | Use an embellishment on a 2-page spread. | Hug yous super awesome advisor! | Use at least 2 tools to create a page. | Create journaling on 2 pages. | a state of | | Create journaling on 2 pages. | Use 3 photos on 1 page. | Ask your advisor about Peek-A-Boo pockets. | Use at least 2 tools to create a page. | Use an embellishment on a 2-page spread. |
| Mat all pics on 1 page with different colors, | Use 1 tilted and 1 straight photo on a page. | Use 5 pics on 1 page. | Combine patterned & plain paper on 1 layout. | Use a torn paper strip as a border. | and the second | | Crop all photos on one 2-page spread. | Use a torn paper strip as a border. | Use 3 different colors of paper on a page. | Complete more than 30 page layouts. (Go You!). | Combine patterned & plain paper on 1 layout. |
| Ask your advisor about Fast 2 Fab Albums. | Complete 5 page layouts. | Complete 10 page layouts. | Create a layout with just 1 photo. | Create a border using the OWL Build-A Punch. | | | Ask your advisor about Fast 2 Fab Albums. | Use 1 tilted and 1 straight photo on a page. | Hug yous super awesome advisor! | Use 5 pics on 1 page. | Complete 10 page layouts. |
| | | e Antonio de la composition | myfreebing | gocards.com | | | | | | myfreebing | gocards.com |

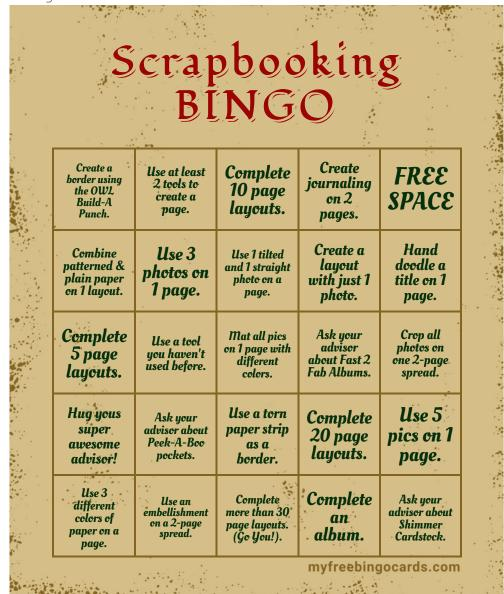
Bingo Card ID 014

のないの

というのの

.

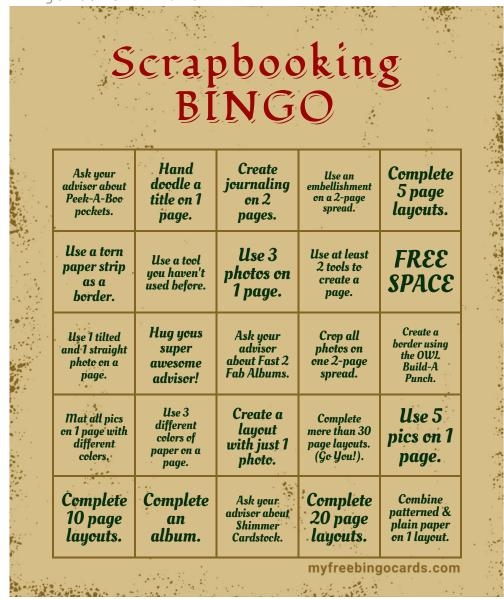
| | | NG | okin O | 8 |
|--|---|--|---|--|
| Use 3 photos on 1 page. | Use at least 2 tools to create a page. | Complete 10 page layouts. | Complete more than 30 page layouts. (Go You!). | Create a border using the OWL Build-A Punch. |
| FREE SPACE | Combine patterned & plain paper on 1 layout. | Complete 20 page layouts. | Use an embellishment on a 2-page spread. | Hand doodle a title on 1 page. |
| Mat all pics on I page with different colors. | Use 5 pics on 1 page. | Use 3 different colors of paper on a page. | Complete 5 page layouts. | Complete an album. |
| Ask your advisor about Fast 2 Fab Albums. | Hug yous super awesome advisor! | Ask your advisor about Peek-A-Boo pockets. | Create a layout with just 1 photo. | Use a torn paper strip as a border. |
| Ask your advisor about Shimmer Cardstock. | Create journaling on 2 pages. | Crop all photos on one 2-page spread. | Use a tool you haven't used before. | Use 1 tilted and 1 straight photo on a page. |



Bingo Card ID 016

.....

| 2 | | NG | okin O | 8 |
|---|---|--|--|--|
| 1 | | - · · · | | * |
| Complete an album. | Complete more than 30 page layouts. (Go You!). | Crop all photos on one 2-page spread. | Mat all pics on 1 page with different colors. | Ask your advisor about Shimmer Cardstock. |
| Use 1 tilted and 1 straight photo on a page. | Use a torn paper strip as a border. | FREE SPACE | Complete 20 page layouts. | Ask your advisor about Peek-A-Boo pockets. |
| Hand doodle a title on 1 page. | Complete 10 page layouts. | Use 5 pics on 1 page. | Use 3 photos on 1 page. | Use 3 different colors of paper on a page. |
| Use at least 2 tools to create a page. | Create a layout with just 1 photo. | Complete 5 page layouts. | Use an embellishment on a 2-page spread. | Ask your advisor about Fast 2 Fab Albums. |
| Use a tool you haven't used before. | Combine patterned & plain paper on 1 layout. | Hug yous super awesome advisor! | Create journaling on 2 pages. | Create a border using the OWL Build-A Punch. |



Bingo Card ID 018

| | | NG | okin O | | |
|--|---|---|---|---|---------------|
| Crop all photos on one 2-page spread. | Hand doodle a title on 1 page. | Complete 20 page layouts. | Use an embellishment on a 2-page spread. | Use at least 2 tools to create a page. | |
| Complete 10 page layouts. | Complete an album. | Ask your advisor about Shimmer Cardstock. | Use 5 pics on 1 page. | Complete more than 30 page layouts. (Go You!). | |
| Create a border using the OWL Build-A Punch. | FREE SPACE | Ask your advisor about Fast 2 Fab Albums. | Create a layout with just 1 photo. | Mat all pics on 1 page with different colors. | designed and |
| Create journaling on 2 pages. | Combine patterned & plain paper on 1 layout. | Use a tool you haven't used before. | Hug yous super awesome advisor! | Use 1 tilted and 1 straight photo on a page. | and the first |
| Use 3 different colors of paper on a page. | Use a torn paper strip as a border. | Ask your advisor about Peek-A-Boo pockets. | Complete 5 page layouts. | Use 3 photos on 1 page. | |

| Scrapbooking BINGO | | | | | | | |
|---|--|--|--|---|--|--|--|
| | D L | ING | | | | | |
| Create journaling on 2 pages. | Ask your advisør about Shimmer Cardstock. | Ask your advisor about Fast 2 Fab Albums. | Complete 10 page layouts. | Use 3 photos on 1 page. | | | |
| FREE SPACE | Use 3 different colors of paper on a page. | Hand doodle a title on 1 page. | Hug yous super awesome advisor! | Use 1 tilted and 1 straight photo on a page. | | | |
| Use a torn paper strip as a border. | Crop all photos on one 2-page spread. | Create a layout with just 1 photo. | Create a border using the OWL Build-A Punch. | Complete more than 30 page layouts. (Go You!). | | | |
| Use 5 pics on 1 page. | Complete 5 page layouts. | Complete an album. | Complete 20 page layouts. | Combine patterned & plain paper on 1 layout. | | | |
| Ask your advisor about Peek-A-Boo pockets. | Mat all pics on 1 page with different colors. | Use a tool you haven't used before. | Use an embellishment on a 2-page spread. | Use at least 2 tools to create a page. | | | |

Bingo Card ID 020

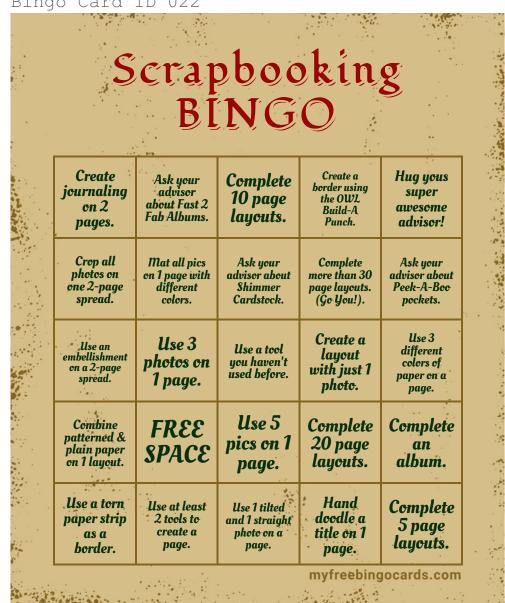
| Scrapbooking BINGO | | | | | | |
|--|---|--|---|--|--|--|
| | Create a | | Create | Create a | | |
| Complete 5 page layouts. | layout with just 1 photo. | Use at least 2 tools to create a page. | journaling on 2 pages. | border using the OWL Build-A Punch. | | |
| Combine patterned & plain paper on 1 layout. | Complete more than 30 page layouts. (Go You!). | Complete 10 page layouts. | FREE SPACE | Hug yous super awesome advisor! | | |
| Use I tilted and I straight photo on a page. | Use an embellishment on a 2-page spread. | Use 3 different colors of paper on a page. | Complete 20 page layouts. | Use 5 pics on 1 page. | | |
| Mat all pics on 1 page with different colors, | Complete an album. | Use 3 photos on 1 page. | Ask your advisor about Peek-A-Boo pockets. | Ask your advisor about Fast 2 Fab Albums. | | |
| Crop all photos on one 2-page spread. | Use a tool you haven't used before. | Hand doodle a title on 1 page. | Use a torn paper strip as a border. | Ask your advisor about Shimmer Cardstock. | | |

| Scrapbooking BINGO | | | | | | |
|--|---|--|--|---|--|--|
| FREE SPACE | Use 5 pics on 1 page. | Complete 5 page layouts. | Hand doodle a title on 1 page. | Ask your advisor about Fast 2 Fab Albums. | | |
| Mat all pics on 1 page with different colors. | Hug yous super awesome advisor! | Complete an album. | Crop all photos on one 2-page spread. | Ask your advisor about Shimmer Cardstock. | | |
| Use at least 2 tools to create a page. | Use a tool you haven't used before. | Create a layout with just 1 photo. | Create journaling on 2 pages. | Complete more than 30 page layouts. (Go You!). | | |
| Use 3 photos on 1 page. | Combine patterned & plain paper on 1 layout. | Use a torn paper strip as a border. | Use an embellishment on a 2-page spread. | Use 1 tilted and 1 straight photo on a page. | | |
| Ask your advisor about Peek-A-Boo pockets. | Complete 20 page layouts. | Complete 10 page layouts. | Create a border using the OWL Build-A Punch. | Use 3 different colors of paper on a page. | | |

Bingo Card ID 022

.....

| J | crap BI | NG | | Š. |
|--|--|--|---|--|
| Use 5 pics on 1 page. | Hug yous super awesome advisor! | Hand doodle a title on 1 page. | Complete an album. | Use 3 different colors of paper on a page. |
| Use 1 tilted and 1 straight photo on a page. | Crop all photos on one 2-page spread. | Use a torn paper strip as a border. | Complete 10 page layouts. | Ask your advisor about Peek-A-Boo pockets. |
| Combine patterned & plain paper on 1 layout. | Complete 20 page layouts. | Use an embellishment on a 2-page spread. | Use at least 2 tools to create a page. | Create a border using the OWL Build-A Punch. |
| Mat all pics on 1 page with different colors, | Use 3 photos on 1 page. | Ask your advisor about Fast 2 Fab Albums. | FREE SPACE | Create journaling on 2 pages. |
| Complete 5 page layouts. | Ask your advisor about Shimmer Cardstock. | Create a layout with just 1 photo. | Use a tool you haven't used before. | Complete more than 30 page layouts. (Go You!). |

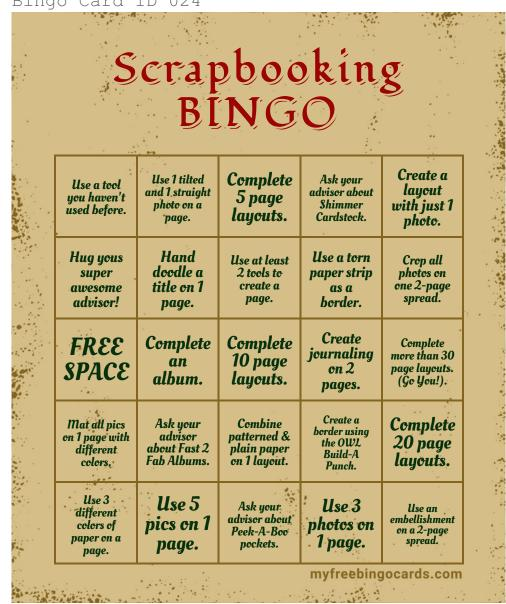


Bingo Card ID 024

1.

...

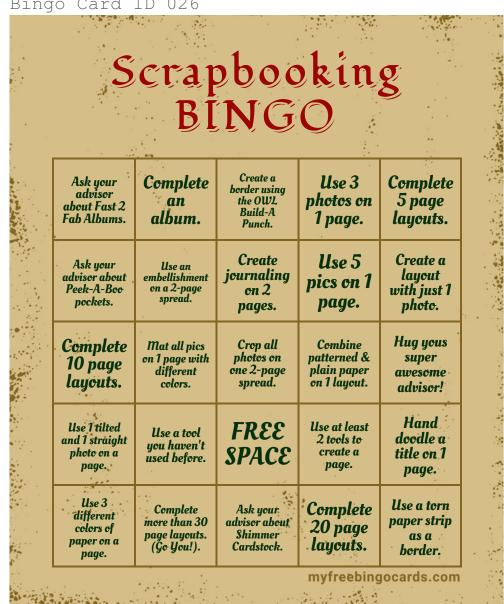
| | | NG | okin O | 8 |
|---|--|---|--|---|
| Create a layout with just 1 photo. | Create a border using the OWL Build-A Punch. | Ask your advisor about Fast 2 Fab Albums. | Mat all pics on 1 page with different colors. | Combine patterned & plain paper on 1 layout. |
| Use 5 pics on 1 page. | Use an embellishment on a 2-page spread. | Use 1 tilted and 1 straight photo on a page. | Use a torn paper strip as a border. | Complete more than 30 page layouts. (Go You!). |
| Use 3 photos on 1 page. | Create journaling on 2 pages. | Complete 5 page layouts. | Complete an album. | Use at least 2 tools to create a page. |
| FREE SPACE | Use a tool you haven't used before. | Hug yous super awesome advisor! | Hand doodle a title on 1 page. | Complete 10 page layouts. |
| Complete 20 page layouts. | Use 3 different colors of paper on a page. | Ask your advisor about Peek-A-Boo pockets. | Ask your advisor about Shimmer Cardstock. | Crop all photos on one 2-page spread. |



Bingo Card ID 026

1.

| 2 | crap BI | NG | | 8 |
|---|---|--|--|---|
| Use 1 tilted and 1 straight photo on a page. | FREE SPACE | Use a torn paper strip as a border. | Complete 10 page layouts. | Combine patterned & plain paper on 1 layout. |
| Complete more than 30 page layouts. (Go You!). | Create journaling on 2 pages. | Ask your advisor about Fast 2 Fab Albums. | Create a border using the OWL Build-A Punch. | Use an embellishment on a 2-page spread. |
| Create a layout with just 1 photo. | Hand doodle a title on 1 page. | Ask your advisor about Shimmer Cardstock. | Use 5 pics on 1 page. | Use a tool you haven't used before. |
| Use 3 photos on 1 page. | Use at least 2 tools to create a page. | Complete 20 page layouts. | Use 3 different colors of paper on a page. | Hug yous super awesome advisor! |
| Complete an album. | Crop all photos on one 2-page spread. | Mat all pics on I page with different colors. | Ask your advisor about Peek-A-Boo pockets. | Complete 5 page layouts. |



Bingo Card ID 028

「日本市で、「「「「「「「「「「「」」」」」」



Bingo Card ID 030

の「「「「「「」」

